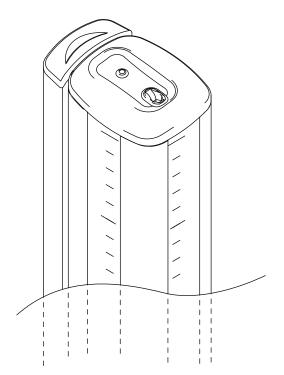
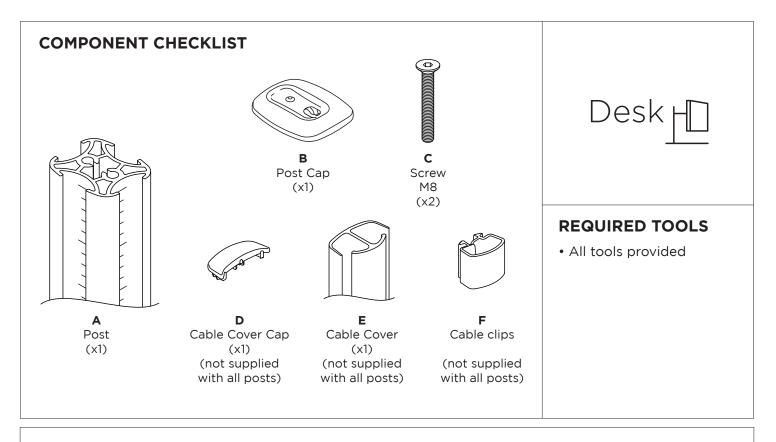


Post with Guide marks

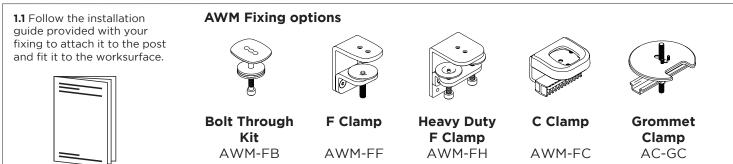




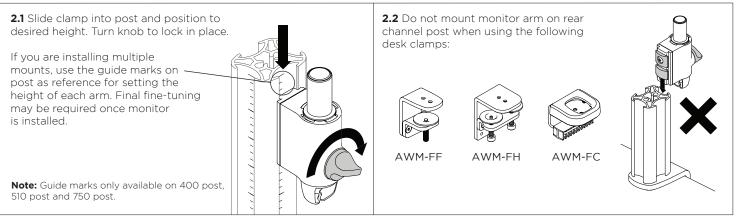
IMPORTANT INFORMATION

- ! Please ensure this product is installed as per these installation instructions.
- This product is compatible with Atdec AWM Series products.
- ! The manufacturer accepts no responsibility for incorrect installation.

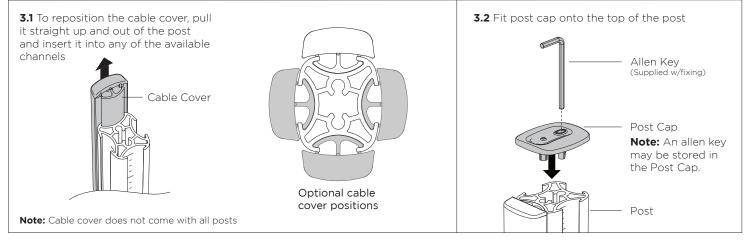
1. Attach Post to fixing (fixing sold seperately)



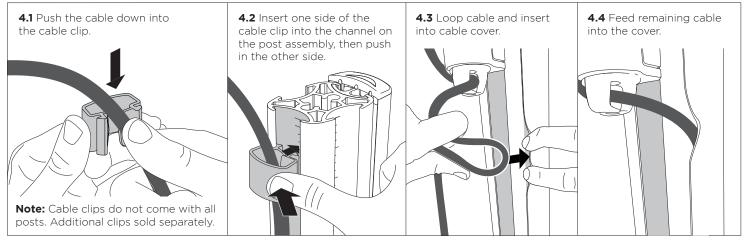
2. Mount Clamp to Post



3. Position Cable Cover and fit Post Cap



4. Cable clips and cover





No portion of this document or any artwork contained herein should be reproduced in any way without the express written consent of Atdec Pty Ltd. Due to continuing product development, the manufacturer reserves the right to alter specifications without notice. ©20200306