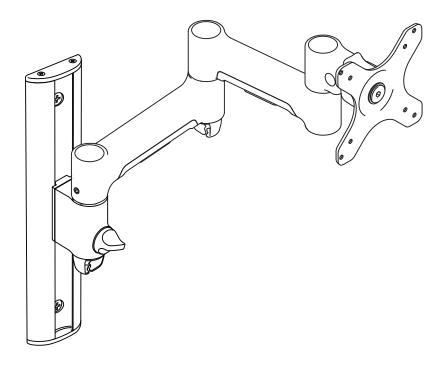


Technical Specification

AWMS-46W35-

Single Monitor Arm on Wall Mount



FEATURES

- Monitor quick release mechanism.
- Integrated, optional 180° rotation limiter to prevent interference with the wall.
- Cable management with generous capacity guides cables discreetly down the arm to the work surface.

Monitor weight range

 Flat monitor
 0-12kg (0 - 26lb)*

 Curved monitor
 0-8kg (0 - 17.6lb)*

 Vertical adjustment
 290mm (11.42")

 Tilt angle
 +45 /- 25°

Monitor rotation 360°

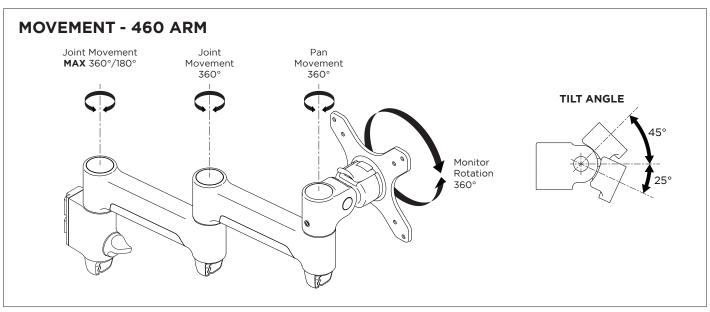
VESA mounting 75x75 | 100x100

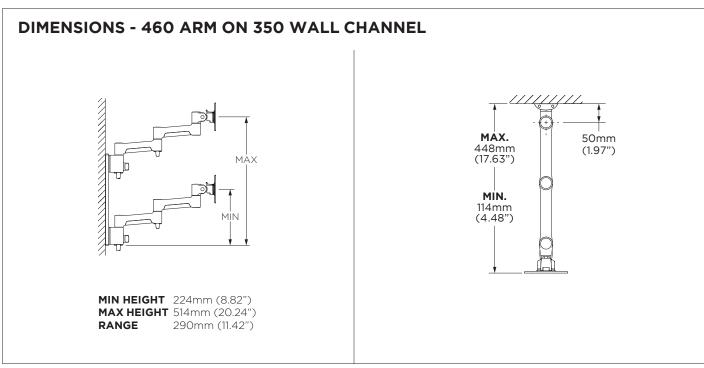
*Monitor weight should be within the weight range of all modular elements that make up the complete monitor mounting solution.

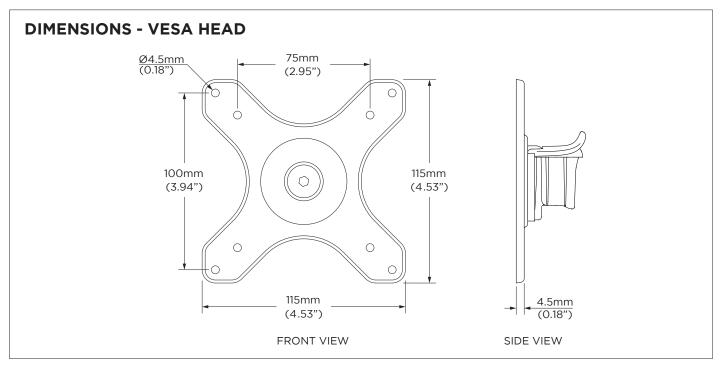
*Curved monitors, deep devices (such as all-in-one PCs) and offset VESA locations exert additional leverage that can exceed the capacity of the mount even though the monitor weight may be within the stated range. Please contact Atdec if you would like further information.

WARRANTY

10 years limited







DIMENSIONS - 350 WALL CHANNEL 145mm (5.71") 60mm Channel Height Total Height 16.5mm (2.36") (0.65")358mm (14.09") 368mm (14.49") ☻ ⊕ 145mm TOP VIEW (5.71") 39mm (1.54") Countersunk Hole Internal Diameter Ø6.5mm (0.26") FRONT VIEW